

## WEAVERVILLE, NORTH CAROLINA



# OFFICE & WAREHOUSING SPACE AVAILABLE MULTI-TENANT LEASES & OUTPARCELS

- 416,500 Sq Ft. Industrial Facility
- 85,000 Sq Ft. Corporate Office
- · Ceiling Heights 16' 36'
- 100% Conditioned / Sprinkled
- · Industrial and Office Users

- 300,000 Sq Ft. Manufacturing & Warehouse
- Situated on 35 Acre landscaped campus
- · Campus Overlooks busy I-26 Corridor
- Office Rate \$17.00 SF/YR (Gross; NNN)
- MFG/WHSE \$6.00 SF/YR (Gross; NNN)

Site Description: : Park 108 is a 416,500 square foot professional industrial flex complex located on 34 acres in Weaverville, North Carolina (Asheville MSA). Built in 1988 as a single-tenant facility, the property is now home to a variety of office, warehouse, distribution and manufacturing users. Renovated in 2022, Park 108 boasts abundant parking, common area amenities, and excellent accessibility with exposure to I-26 (45,000 VPD) and US Hwy 25N/70W (25,000 VPD). The site also has outparcels and build-to-suit options available.

Location: 108 Monticello Rd, Weaverville, NC 28787 (North Buncombe County)

Zoning: Town of Weaverville LI (Light Industrial)

Past Use: Mfg (Past tenants include Arvato Digital / Sonopress / Bertelsmann)

Water: City of Asheville Water Resources – on site
Sewer: Metropolitan Sewerage District – on site

Gas: Dominion Energy – on site

Power: Duke Energy – on site

Fiber: Robust Fiber currently supports onsite call center

Square Feet: 416,500 sf (includes 85,000 sf office) Built In: 1984 / Expanded 1996, 2003, 2021

Ceiling Height(s): 16' standard in office, 28'-30' in manufacturing, and 36' in warehouse

Floor Thickness: 6" throughout, original 50,000 Sq Ft. 4"

Dock Door(s): 20 Drive-In Doors(s): 2

Construction: Masonry block and tilt-up Parking: 690 surface parking spaces

Available: For Lease with proposal on demand

Build to Suit opportunities available

Secured outdoor / laydown space available

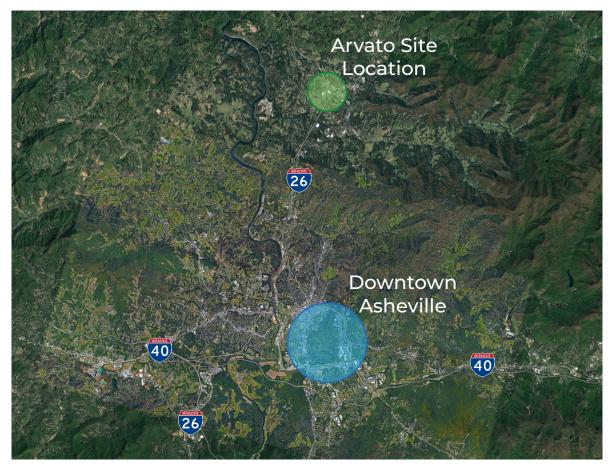






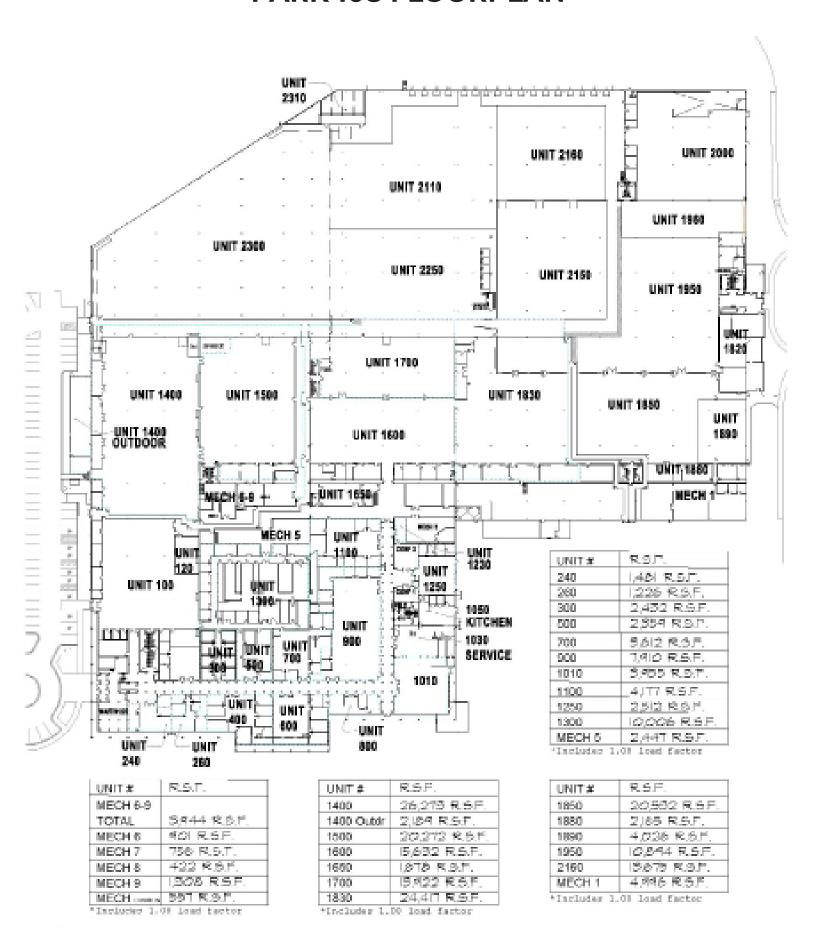


#### **PLEASE CONTACT US**

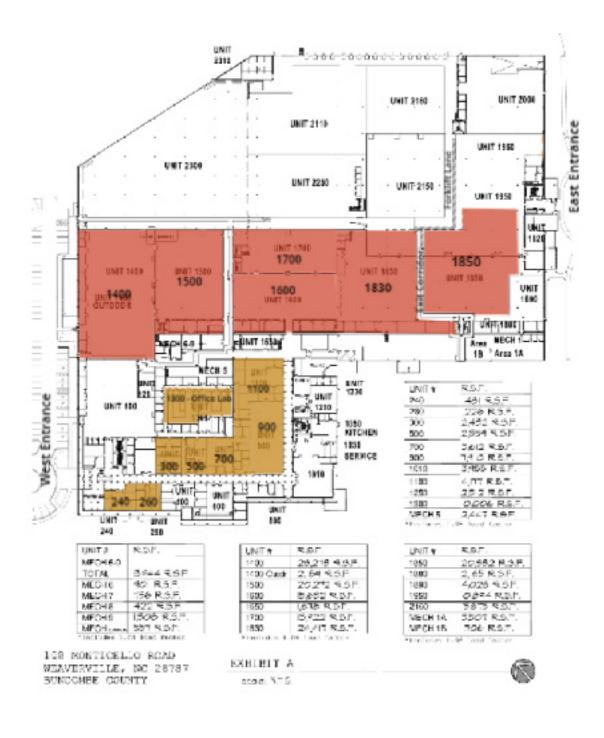




### **PARK 108 FLOORPLAN**



## **LATEST SCHEMATICS & AVAILABLE UNITS (SF)**





Available Industrial



Available Office